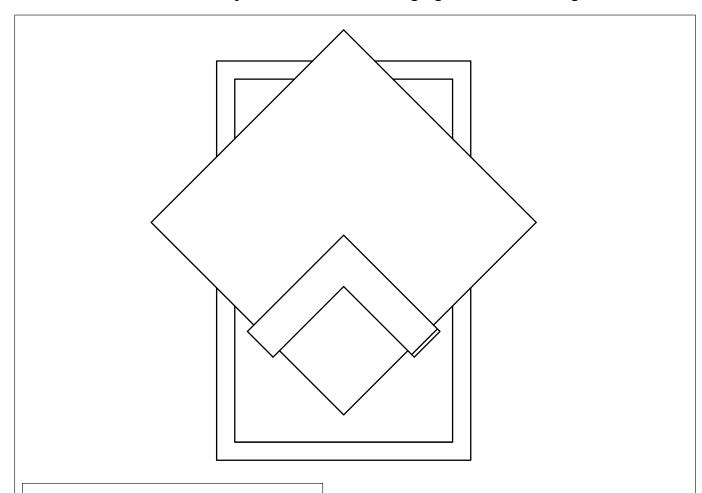


PRODUCT NAME: BOULDER ITEM NUMBER: 30142BZGTGLD

Please consult your electrician for hanging fixture and wiring.



This fixture is designed to dim with an Electronic Low Voltage dimmer. Dimming levels will vary by dimmer.

Below is a list of recommended dimmers:

Lutron DVELV-330P

Lutron MAELV-600M

Lutron SAELV-153P

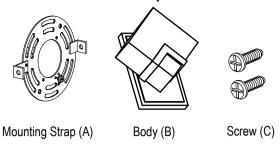
Leviton IPL06-10Z

Leviton 6674-POW

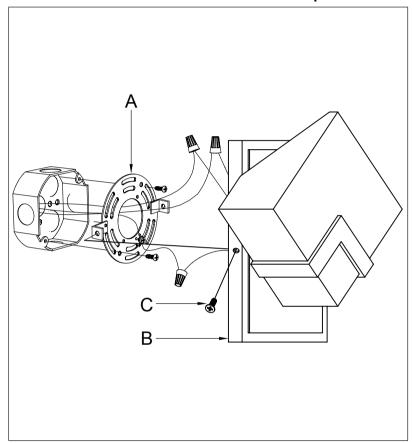
Legrand Tru-Universal ADTP703TUW4 Due to inrush current wattage should not exceed 150 watts of product for a 600 watt dimmer.

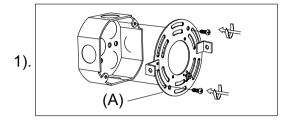
LED 1X11W (Bulb included)

IMPORTANT: Turn off the power at the main fuse or circuit breaker box before starting installation.

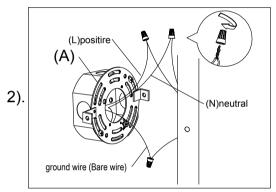


Locate all hardware & components before discarding packaging

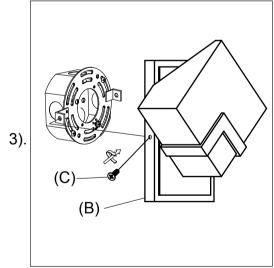




Step.1: Remove mounting Strap (A) from fixture and install to electrical box.



Step.2: Wire fixture to wires in outlet box.
Bare wire is for Ground.



Step.3: Install body (B) to the outlet box and secure with screw(C).